

Transforming Kesko

CFO Jukka Erlund September 2019





K Group and Kesko Today



Biggest in Finland, #3 in Northern Europe with retail sales of over €13bn



Profitable growth strategy in 3 core divisions



43,000 employees, approx. **1,800 stores** and comprehensive **digital** services in **8** countries



Strong financial position with good dividend capacity



Market cap approx. **€5.5bn** with over **42,000** shareholders

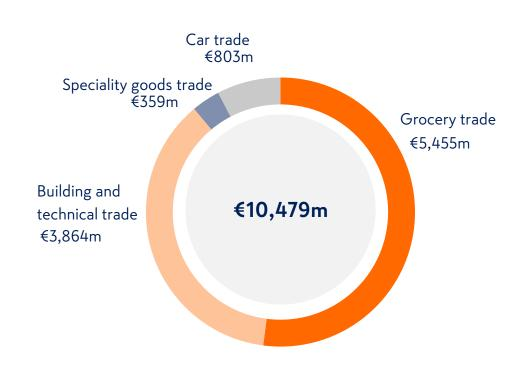


World's most sustainable trading sector company

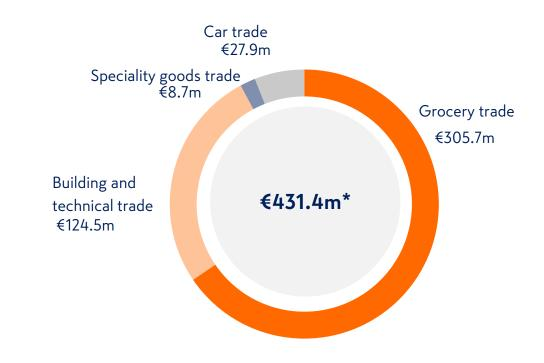


Net Sales and Operating Profit by Division

Net sales



Comparable operating profit



Continuing operations, rolling 12 months Q2/19

^{*} Incl. common functions and eliminations €-35.3m, IFRS 16 impact €93.7m



K Group's Retail Sales and Store Numbers by Operating Country in 2018

	Retail sales, € million	Stores
Finland	10,494	1,605
Sweden	331	31
Norway	792	90
Baltics	866	55
Poland	240	36
Belarus	128	17







Continuing Our Growth Strategy Implementation

VISION

We are the customers' preferred choice and the quality leader in the European trading sector

STRATEGIC FOCUS AREAS

Profitable growth

Business focus

Quality and customer orientation

Best digital services

Sustainability and combating climate change

One unified K

DIVISION

PRIORITIES



Grocery trade

- Most customer-oriented and inspiring food stores with store-specific business ideas
- Profitable development of store network
- Seamless multi-channel customer experience
- Development of the retailer business model as a competitive advantage
- Significant growth in the foodservice business



Building and technical trade

- Country focus with specified strategic actions
- Three customer segments served according their specific customer needs
- Synergies within individual countries and between the operating countries
- Organic growth and profitability improvement
- Selected acquisitions to win a chosen country and segment



Car trade

- Increasing business in cooperation with the Volkswagen Group
- Increasing own service and mobility business
- Best customer experience in all channels

VALUE

The customer and quality - in everything we do



A Strong and More Focused Company Through Successful Portfolio Transformation 7/2019 VW-, Audi- and

3/2019

VW, Audi and

SEAT businesses

from LänsiAuto

5/2019

7/2018

Baltics*

Remaining

Konekesko

shares of

Fresks Group

Acquisitions

Investments in Core Business Operations €2.2bn,

Divestments €1.0bn



7/2019
VW-, Audi- and SEATbusinesses from Laakkonen

8/2019
Konekesko's
Finnish operations

Onninen

business

Sweden's HEPAC

Divestments



Kesko's New Financial Targets

Indicator	Target level	Level achieved in Q2/2019*
Comparable operating margin, %	5.0%	4.1%*
Comparable return on capital employed, %	11.0%	9.5%*
Interest-bearing net debt/EBITDA, excluding the impact of IFRS 16	at maximum 2.5	1.0

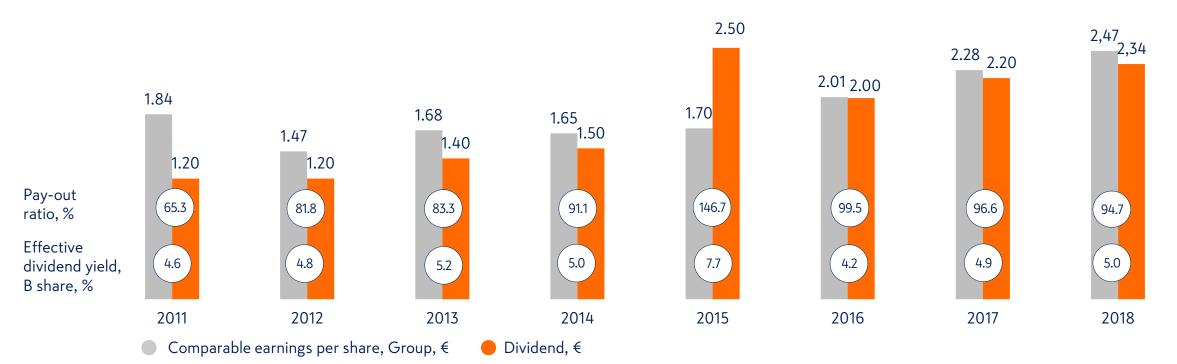
^{*} Continuing operations, rolling 12 months

Kesko's dividend policy: In the long-term, Kesko aims to distribute a steadily growing dividend of some 60-100% of its comparable earnings per share, taking into account the company's financial position and strategy.



Steady Growth Targeted in Dividends

Dividend policy updated in Q1: In the long-term, Kesko aims to distribute a steadily growing dividend of some 60-100% of its comparable earnings per share, taking into account the company's financial position and strategy. Dividends will be paid in two instalments, starting with the dividends paid for 2018.





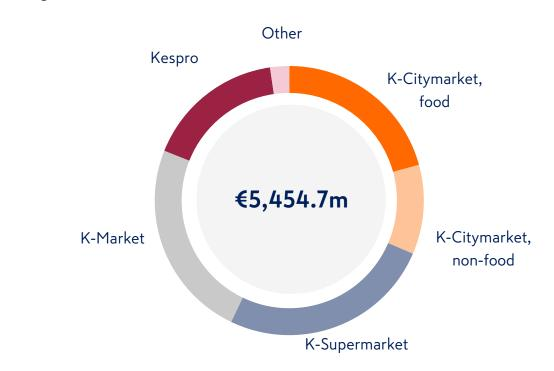


Grocery Trade in Brief

- Over 1,200 stores in the retailer business model
- Market share 36.1%
- Some 1.2m customers visit K-food stores daily
- K-food store chains are K-Citymarket,
 K-Supermarket, K-Market and Neste K
 service stations
- Kespro is the leading foodservice provider in Finland



Rolling 12 months Q2/19





Grocery Trade Retail and B2B Sales by Chain

	Number of stores or cash & carry outlets 30 June 2019	Sales (pro forma), VAT 0%, € million Q2/2019 roll. 12 mo
K-Citymarket, food	81	1,666
K-Citymarket, home and speciality goods	81	589
K-Supermarket	244	2,019
K-Market	780	1,844
Neste K	72	132
Others	78	41
Kespro	14	907
Grocery trade, total	1,270	7,198



Success Stories in Grocery Trade Strategy Execution



K-retailer entrepreneurship and store-specific business ideas, multi-store model



Rebranding and store modernisations



Acquisition of Suomen Lähikauppa



New digital services and food online



Differentiation through own brand products



Market share growth



Developing foodservice business

Seamless Omnichannel Customer Experience Driving Sales and Loyalty

O.4%* Share of online sales of the total grocery market is still small, but growing fast

People/sq. km, low population density in Finland affecting choice of viable solutions

>200 K-food stores offering online services

+119% Our online sales growth in Q2/2019

NPS, high customer satisfaction

Higher average purchase than in physical stores

Our online net sales target for 2019



5x

€50m



Kespro's Growth Opportunities in the Foodservice Market



Market

- Addressable market in Finland ~€4bn
- Eating out & take-away are growing rapidly
- Fragmented market offers consolidation potential



Key players

- Generic wholesalers
- Specialized wholesalers
- Industry with direct deliveries



Customers

- Private HoReCa
- Chain customers
- Public sector
- Resale customers
- K-food stores



Kespro's future value creating actions

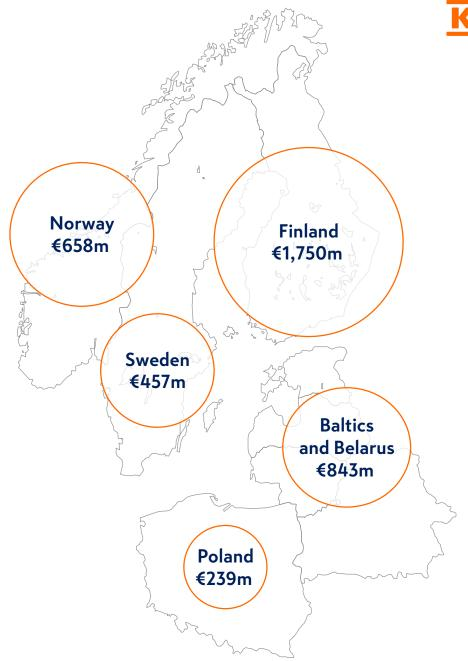
- Growth with existing and new customers
- Develop fresh product categories and own brands
- Expand to new ventures e.g. logistics services
- Complementary acquisitions





Building and Technical Trade in Brief

- #1 operator in building and technical trade in Northern Europe
- Net sales pro forma €3.9bn*
- Approx. 70% of sales from B2B trade and 30% from B2C
- 440 stores in 8 countries
- Comprehensive digital services
- Additionally, speciality goods trade business



^{*2018} pro forma net sales, current portfolio and excl. speciality goods trade



Three Customer Segments Served According Their Specific Customer Needs





- Technical contractors
- Infrastructure
- Industry
- Retailers



Professional builders



- Construction companies
- Renovation contractors
- Decoration contractors



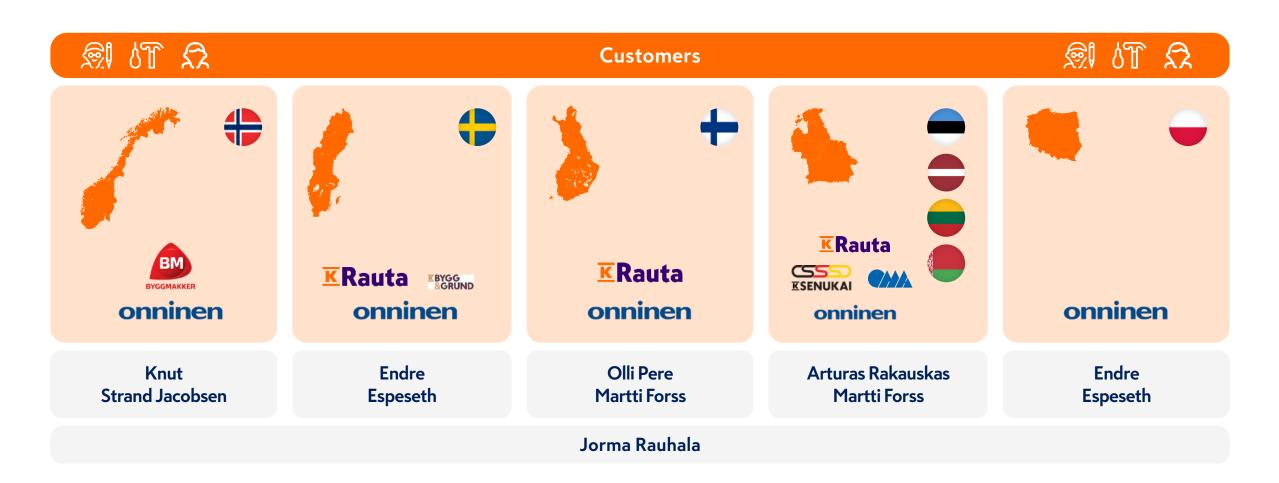
Consumers



- Renovators
- Home and garden builders
- Decorators
- Gardeners

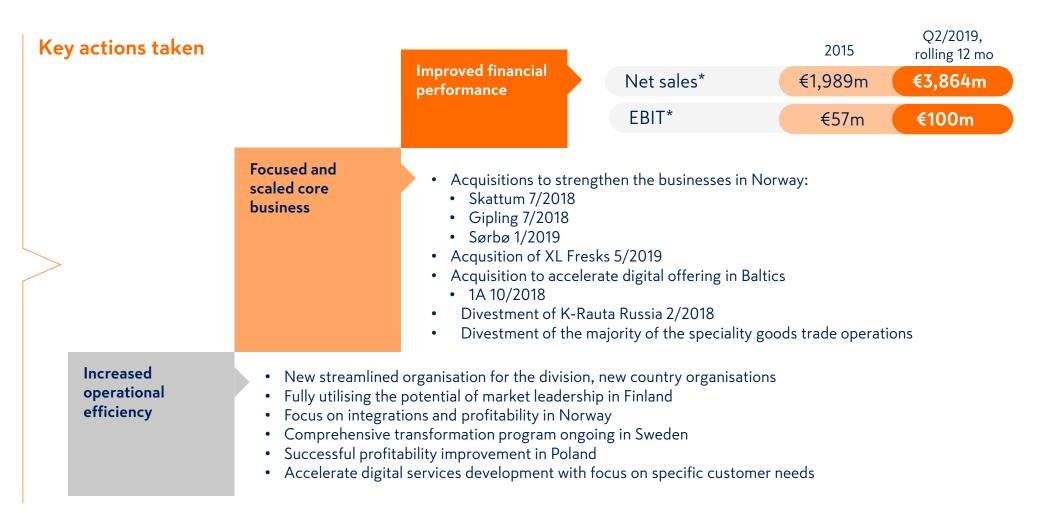


Sharper Country Specific Focus to Drive Profitable Growth





Strong Strategy Execution in Building Technical Trade



^{*}Continued operations excl. speciality goods trade, excl. IFRS16



Fresks Has Significantly Strengthened Our Position in Sweden

- The acquisition of the Fresks building and home improvement store chain was completed in May
 - 2018 net sales €205 million and EBITDA €18 million
- The acquisition made us one of the leading building and home improvement store operators in Sweden
- Will clearly improve our profitability in Sweden significant advantages of scale and synergies
- New K-Bygg brand aimed especially at professional builders





Building and Technical Trade Store Network and E-commerce Services

11 consumer online stores 1 online store for professional builders 5 online stores for technical trade

Number of stores per chain

- **Technical professionals**
- **Professional builders**
- **Consumers**

Stores

- Byggmakker.no **Proff BM Portalen**
- Onnshop.no

- K-Rauta.se
- Onnshop.se
- Onnshop.pl



Note: Sweden prior to announced divestment of Onninen's HEPAC business and acquisition of Fresks.

Growth in Online Sales at K-Rauta.fi 109%

- More delivery options for the customers
- Significant expansion of selection with home delivery
- Smartly-priced cargo transports for big and heavy deliveries
- Better utilisation of our extensive store network
 - 133 K-Rauta stores across the country, short transports
 - Click & collect service







Car Trade in Brief

- Operating the Volkswagen Group's business in Finland: Audi, Volkswagen, SEAT, Porsche and MAN as well as Bentley from autumn 2019
- K-Auto is the market leader in Finland
- Value chain includes importing, retailing and after sales as well as an extensive dealer and servicing network
- Various service concepts developed under the K-Caara platform

Net sales

Rolling 12 months Q2/19



Strategic Strengthening of Sales Network Proceeding Well

- Acquisitions completed in 2019
 - Laakkonen Group's Volkswagen, Audi and SEAT businesses
 - Huittisten Laatuauto
 - LänsiAuto's Volkswagen, Audi and SEAT businesses
- 2018 pro forma net sales of the acquired businesses €355 million, operating profit €6.5 million
- Integration of the acquired businesses is proceeding according to plans
- The acquisitions enable more efficient sales and service network operations





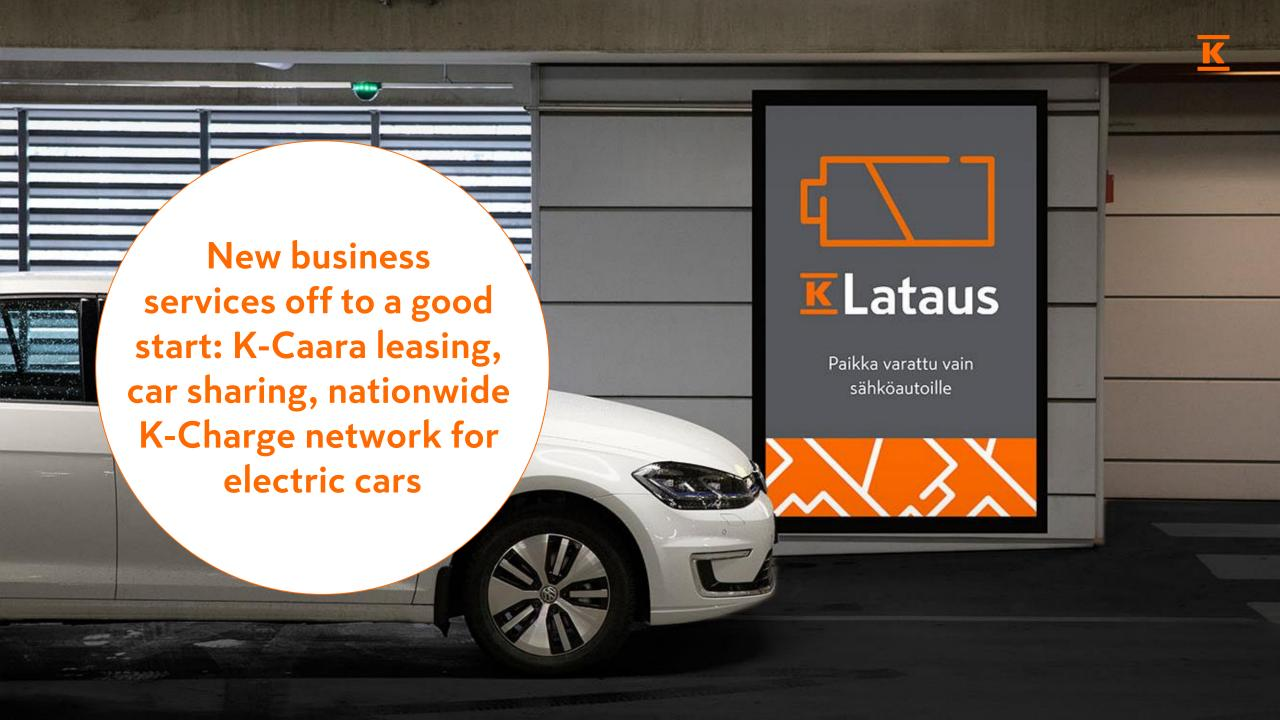


Significant New Additions to the Range

- Porsche Taycan
- Audi Q5 TFSI e plug-in hybrid
- Bentley Bentayga Hybrid
- Volkswagen ID.3
- SEAT Mii electric
- etc...











Kesko's Responsibility Path





Sustainability Strategy

Our sustainability strategy focuses our sustainability efforts increasingly on our customers. We want to enable a sustainable lifestyle for our customers in terms of food, mobility and living. We will increasingly engage our customers in our sustainability work.



WE ENABLE SUSTAINABLE LIFESTYLES FOR OUR CUSTOMERS

STRATEGIC OBJECTIVES



Sustainability and benefits derived from it drive customer preference in both B2C and B2B

6

production



Investors prefer Kesko as a sustainable investment



Employees and K-retailers are proud advocates of K Group's sustainability work



K Group has a significant role in societal discussion through recognised leadership in sustainability

		1	Pursuing leadership in circular economy solutions
		2	Strengthening responsible and transparent sourcing in the supply chain
	STRATEGIC	3	Commercialisation of sustainability through our own brand products
	ACTIONS	4	Creating data-based services for customers and the society using customer data and AI responsibly
		5	Expanding communal responsibility initiatives together with K-retailers and our employees

Reducing energy consumption and increasing our own renewable energy



The Environment Is at the Core of Our Corporate Responsibility Work



All electricity we purchase in Finland is produced with renewable energy



With 32 solar power plants, we are the biggest producer and user of solar power in Finland



We are constantly working to improve energy efficiency at our stores



Our logistics emissions are down by 16.8% on year 2011



Our food waste is down by 7.3% from the 2013 base level



We promote circular economy through more efficient recycling at our stores and for our own brand product packaging



Six Reasons to Invest in Kesko



1 Growth strategy



4 Attractive dividend yield



2 Strong market positions



5 Ability to increase shareholder value




3 Long-term profitability improvement 6 Responsibility





Group Highlights Q2/2019

- Strong strategy execution increased net sales and improved profit further
- Growth in the grocery trade division still clearly outpacing the market
- Sales grew and profit increased in the building and technical trade division
- Acquisition of the Fresks building and home improvement store chain completed in Sweden
- Acquisition of Laakkonen's Volkswagen, Audi and SEAT businesses completed on 1 July 2019
- New main office building K-Kampus opened





Group Key Performance Indicators

Strong strategy execution increased net sales and improved profit further

	Q2/2019	Q2/2018	1-6/2019	1-6/2018
Net sales, €m	2,781.4	2,672.7	5,182.2	5,085.9
Change in net sales, comparable, %	+2.1	+4.0	+0.8	+3.7
Operating profit, €m	122.5	113.2	179.9	177.0
Operating margin	4.4	4.2	3.5	3.5
Finance net, €m*	-23.1	-26.1	-46.8	-51.4
Profit before tax, €m	99.2	85.0	133.8	123.3
Earnings per share, basic, €	0.73	0.60	1.06	0.94

Comparable figures, continuing operations

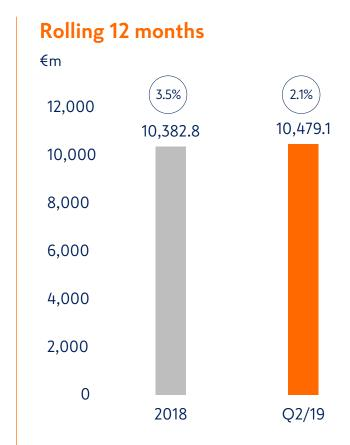
^{*} Includes interest expenses for lease liabilities: 4-6/2019 €24.2m (€25.2m); 1-6/2019 €48.8m (€50.6m)



Group Net Sales

Q2 net sales up by 4.1%, comparable growth 2.1%



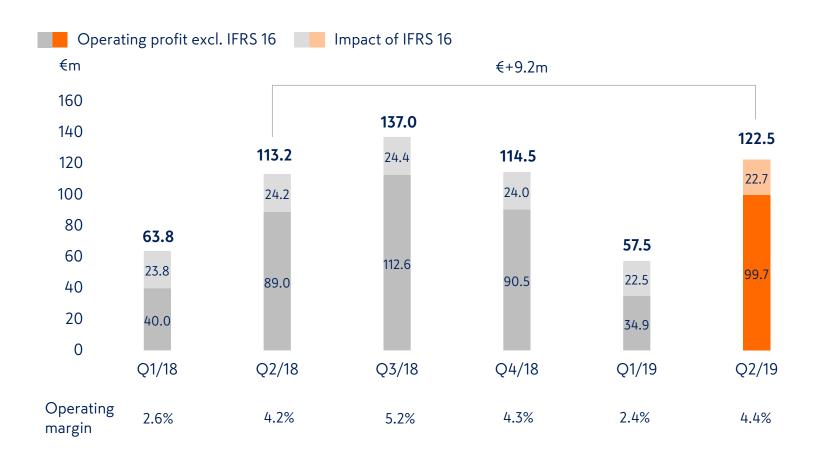


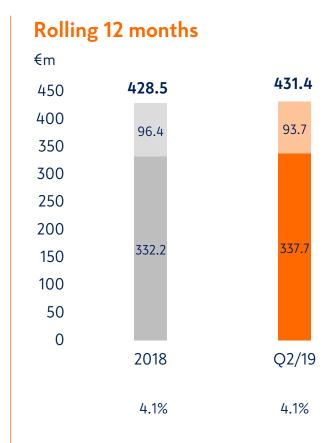
Continuing operations



Group Operating Profit

Q2 operating profit grew by €9.2 million





Comparable operating profit, continuing operations



Strong Financial Position

Acquisitions and investments totalling €471 million carried out in January-June

	30.6.2019	30.6.2018
Liquid assets, €m	200.6	446.1
Interest-bearing net debt excl. lease liabilities, €m	439.6	145.7
Interest-bearing net debt/EBITDA (excl. IFRS 16 impact)	1.0	0.4
Lease liabilities, €m	2,351.6	2,199.1
Continuing operations Q2:		
Cash flow from operating activities, €m	271.4	215.7
Cash flow from operating activities (excl. IFRS 16 impact), €m	190.7	139.8
Capital expenditure, €m	*373.4	74.2

^{*} Acquisitions €207.5 million



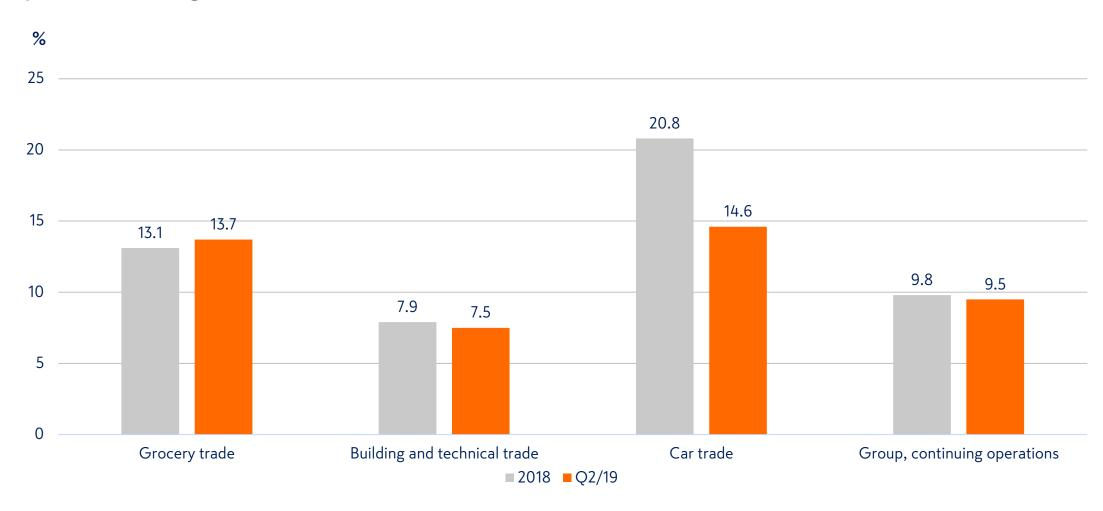
Investments in Line with Growth Strategy 1-6/2019

	1-6/2019, €m
Fresks building and home improvement store chain in Sweden and Sørbø's building and home improvement stores in Norway	234
Volkswagen, Audi and SEAT businesses of Huittisten Laatuauto and LänsiAuto	11
Kruunuvuoren Satama, store sites	86
Other store site investments	69
IT and other investments	71
Total	471



Return on Capital Employed 9.5%

Comparable, rolling 12 months





Grocery Trade

The market

- Total market growth* 4.2% in Q2, 2.4% in H1
- Q2 sales boosted by the timing of Easter, which fell on April this year
- Grocery prices up by approx. 1.5%
- Consumers value quality and convenience, prices still important
- Growth the strongest online, eating out and foodservice also growing

Q2

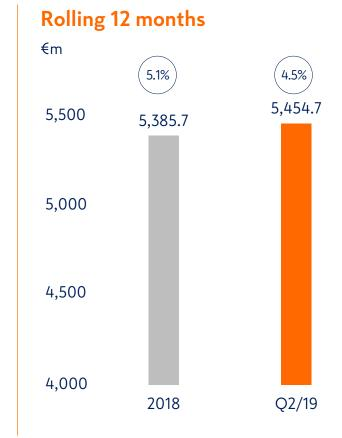
- K Group's grocery sales +6.6%, growth clearly outpacing the market
- Customer numbers grew in all chains
- Strong growth continued in online sales of groceries, +119%
- Profitability boosted by growth in sales and good cost-efficiency



Grocery Trade Net Sales

Net sales growth in Q2 continued strong, comparable growth 7.0%

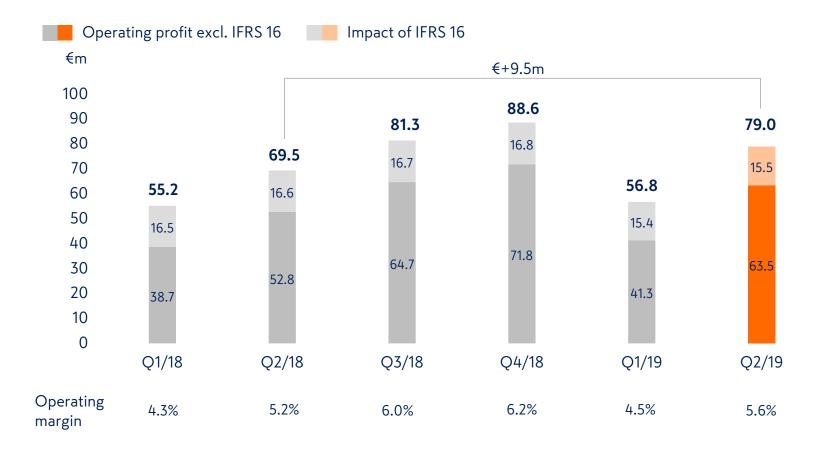






Grocery Trade Operating Profit

Operating profit improved further in Q2, growth €9.5 million







Building and Technical Trade

Excluding speciality goods trade

The market

- Focus shifting to renovation building
- Negative calendar impact in B2B trade due to the timing of Easter and number of selling days
- Market consolidation continues
- Stronger emphasis on digital services and online sales

Q2

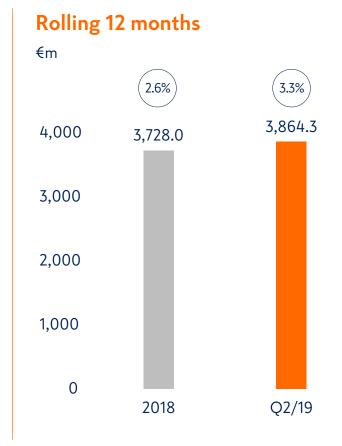
- Net sales growth 7.1%, comparable growth 0.8%
- Growth the strongest in the Baltic countries,
 Sweden and Norway
- Comparable operating profit €45.5 million, up by €8.0 million. Impact of acquisitions €+5.6 million
- Extensive transformation programme in Sweden and the integration of the Fresks chain both proceeding according to plans



Building and Technical Trade Net Sales

Significant 7.1% growth in Q2 net sales, comparable growth 0.8%



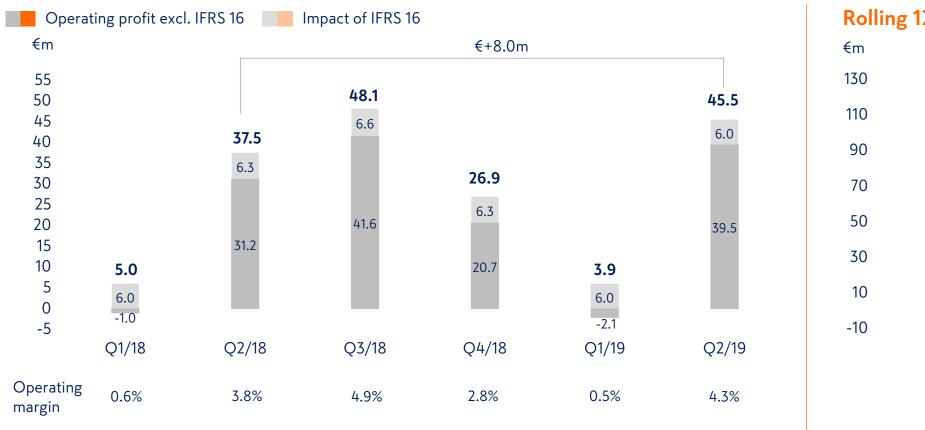


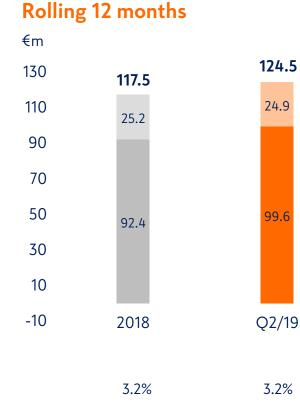
Figures excluding speciality goods trade



Building and Technical Trade Operating Profit

Significantly improved Q2 operating profit: growth €8.0 million, impact of acquisitions €5.6 million





Comparable operating profit, figures excluding speciality goods trade



Car Trade

The market

- The implementation of WLTP emissions testing has caused significant disturbances in new car sales in Europe
- Consumer demand has also been weakened by uncertainties regarding car taxation and motive power
- First registrations of passenger cars and vans in Finland -11.4% in Q2, -13.0% in H1
- The market is expected to improve in H2

Q2

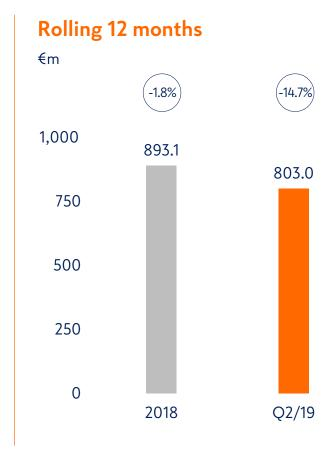
- Net sales and profitability decreased as a result of the decline in new car sales
- WLTP implementation has resulted in significant availability issues for the range, situation now improving
- We continue to expand our electric car charging network, 62 charging stations opened
- Leasing fleet has grown to 1,055 cars
- Acquisition of Laakkonen's Volkswagen, Audi and SEAT businesses completed on 1 July 2019



Car Trade Net Sales

Q2 net sales down by 13%, market remained challenging

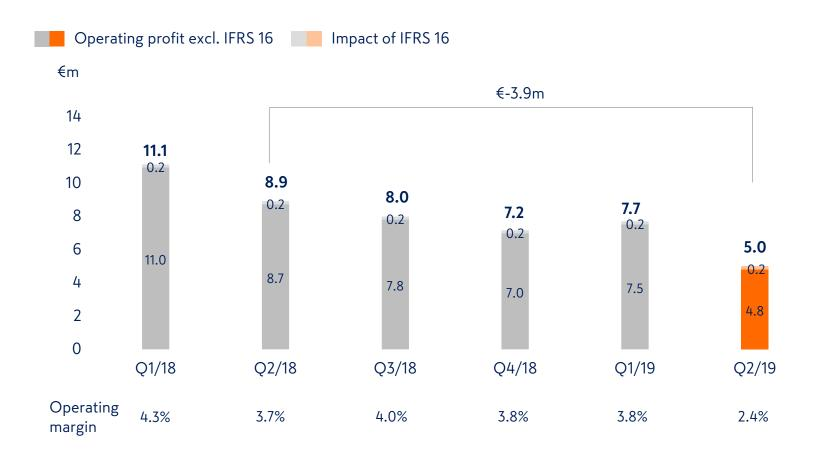


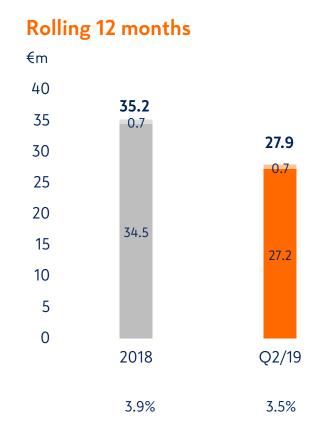




Car Trade Operating Profit

Q2 operating profit €5 million despite market disturbances





Comparable operating profit, continuing operations



Group Outlook

Estimates for the outlook for the net sales and comparable operating profit for Kesko Group's continuing operations are given for the 12-month period following the reporting period (7/2019-6/2020) in comparison with the 12 months preceding the end of the reporting period (7/2018-6/2019). The outlook is based on the IFRS standards that took effect on 1 January 2019, and includes the impact of IFRS 16 Leases on the Group's comparable operating profit for both the 12-month period following the reporting period as well as the 12-month period preceding the reporting period.

The general economic situation and the expected trend in consumer demand vary in Kesko's different operating countries. In Finland, the trading sector is expected to grow. In the Finnish grocery trade, intense competition is expected to continue, although, as purchasing power increases, the importance of quality will be emphasised more than previously. In the building and technical trade, the growth in B2B sales is expected to continue stronger than the growth in the retail market. The market is expected to grow in the Nordic and Baltic countries, but at a somewhat slower rate.

In comparable terms, the net sales for continuing operations for the next 12 months are expected to exceed the level of the previous 12 months. The comparable operating profit for continuing operations for the next 12-month period is expected to exceed the level of the preceding 12 months.

New Main Office Building K-Kampus Opened

"More than 1,800 Kesko employees have moved to K-Kampus, our new main office building. Working in the new building enables increased collaboration across organisational boundaries, in the spirit of "one unified K"."



Contact

Hanna Jaakkola

Vice President, Investor Relations Mobile +358 40 5666 070 hanna.jaakkola@kesko.fi

